

Canal Bank Right of Way Maintenance




Canal Right of Way Maintenance



Shared Responsibility

Rights-of-way must not be obstructed







Canal Right of Way Maintenance



Shared Responsibility

Clear rights of way help improve flood protection



After


Before





Right of Way Encroachments - Trees









Right of Way Encroachments - Trees









Right of Way Encroachments - Trees










Right of Way Encroachments







Right of Way Maintenance Challenges







Examples of Eroded Canal Banks







Stabilize canal banks for a 50-year design life



Canal Bank Stabilization Methods









Canal Bank Right of Way Stabilization



Before and after construction examples along the Hillsboro Canal









The exposed gray mats you see in the "after" photos are the result of very low water levels; concrete blocks are not used. The mats will be hidden when the new sod has grown and water levels are normal.





Canal Bank Right of Way Maintenance



QUESTIONS?