SOUTH FLORIDA WATER MANAGEMENT DISTRICT



SFWMD Fiscal Year 2022-2023

July 14, 2022

July Proposed Tentative Budget Update & Proposed Millage Rates



Today's Discussion

- Fiscal Year 2022-2023 Proposed Tentative Budget Update
 - Detailed Line-Item Budget on Website Under Budget & Finance Reports
 - July Proposed Tentative Budget Status:
 - Revenue Sources Pie Chart Comparisons
 - Proposed Uses Pie Chart Comparisons
 - Proposed Millage Rates
 - Budget Calendar Next Steps



➤ **Board Action** - Governing Board to consider the Fiscal Year 2022-2023 proposed tentative budget update and authorize submittal of the Fiscal Year 2022-2023 proposed millage rates at the rolled-back millage rates to county property appraisers for inclusion in the notice of proposed property taxes



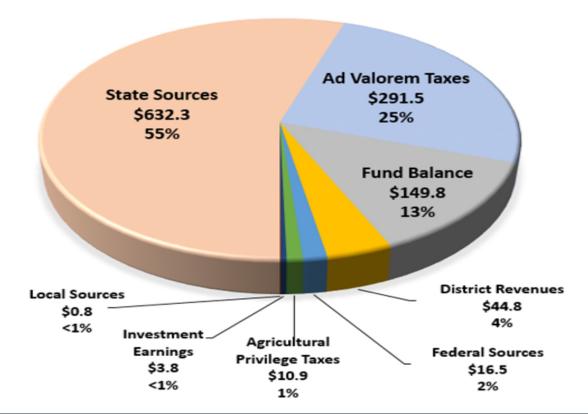
Budget in Brief

- ➤ Proposed Tentative Fiscal Year 2022-2023 Budget \$1,221.7 million
- ➤ Proposed Tentative Fiscal Year 2022-2023 Budget is \$71.4 million or 6% higher than Fiscal Year 2021-2022 Adopted Budget of \$1,150.3 million
 - Increase primarily due to:
 - State Sources \$80.8 million
 - Ad Valorem Taxes \$4.2 million
 - Federal Sources \$2.8 million
 - Local Sources \$1.3 million
 - Decrease primarily due to:
 - Fund Balance \$17.6 million
 - District Revenues, Agricultural Privilege Taxes, and Investment Earnings \$0.1 million
- ➤ Primary Increase Attributed to State Revenues Appropriated for Everglades Restoration
 - More Than \$500M for Everglades Restoration
 - Everglades Restoration Appropriations Increase of \$103M over Current Year

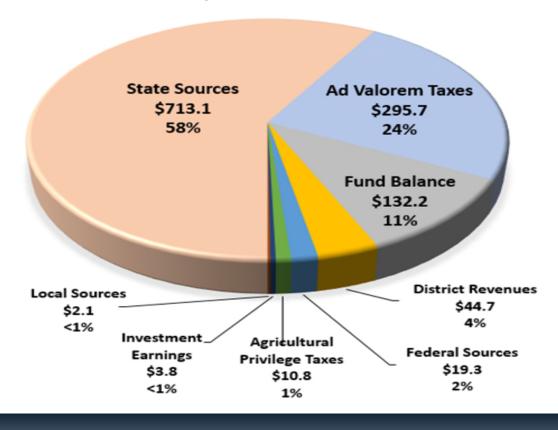


Revenue Sources Overview / Comparison

FISCAL YEAR 2021-2022 ADOPTED \$1,150.3 MILLION



FISCAL YEAR 2022-2023 TENTATIVE \$1,221.7 MILLION

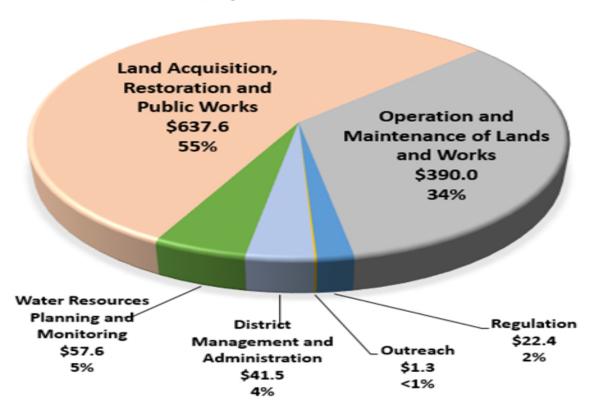


Note: Numbers may have rounding variances.

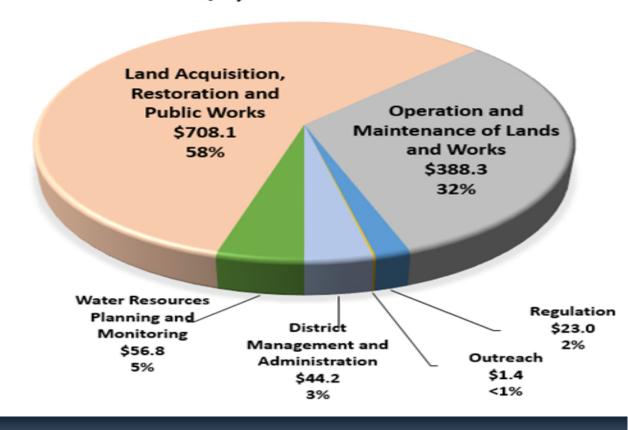


State Program Uses Overview / Comparison

FISCAL YEAR 2021-2022 ADOPTED \$1,150.3 MILLION



FISCAL YEAR 2022-2023 TENTATIVE \$1,221.7 MILLION



Note: Numbers may have rounding variances.



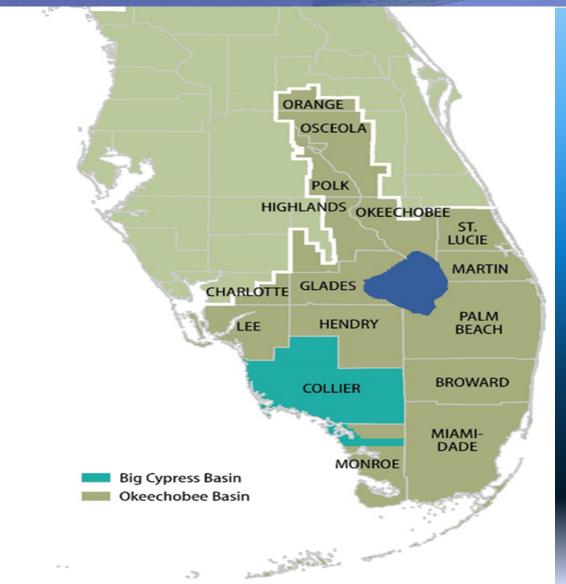
Fiscal Year 2022-2023 Proposed Tentative Budget Update

Ad Valorem Property Taxes

Millage Overview



Ad Valorem Taxing Basins



sfwmd.gov

Presenter: Candida Heater

Fiscal Year 2022-2023 Ad Valorem Proposed Millage Rates

Millage Rates	Fiscal Year 2021-2022 Millage Rates	Fiscal Year 2022-2023 Proposed Rolled-Back Millage Rates	Change from Prior Year Adopted to Proposed	% Change from Rolled-Back Millage Rates				
District-wide	0.1061	0.0948	-0.0113	0.00%				
Okeechobee Basin	0.1146	0.1026	-0.0120	0.00%				
Everglades Construction Project	0.0365	0.0327	-0.0038	0.00%				
Big Cypress Basin	0.1116	0.0978	-0.0138	0.00%				
The Millians Date is smalled to the Toughle Value of the Dispositives Determined by the Dispositive Assessed Value - Eventsians - Toughle Value								

[•] The Millage Rate is applied to the Taxable Value of the Property as Determined by the Property Appraiser Annually (Assessed Value – Exemptions = Taxable Value)

\$120,108,753

\$38,254,533

\$11,233,354

\$291,476,543

	Α	В	B-A
Ad Valorem Revenue	Fiscal Year 2021-2022 Adopted	Fiscal Year 2022-2023 Tentative at Rolled-Back	Change in Revenue Fiscal Year 2022-2023 Tentative to Fiscal Year 2021-2022 Adopted
District-wide	\$121,879,903	\$123,639,321	\$1,759,418

\$121,754,636

\$38,804,840

\$11,493,445

\$295,692,242



Total

Everglades Construction Project

Okeechobee Basin

\$1,759,418 \$1,645,883 \$550,307 \$260,091 \$4,215,699

[•] Okeechobee Basin Combined Rate = \$23.01 per \$100,000 of Taxable Value and Big Cypress Basin Combined Rate = \$19.26 per \$100,000 of Taxable Value

SOUTH FLORIDA WATER MANAGEMENT DISTRICT

Ad Valorem Budgeted Revenue Trend

Budgeted Revenue (Discounted)	Fiscal Year 2018-2019	Fiscal Year 2019-2020	Fiscal Year 2020-2021	Fiscal Year 2021-2022	Fiscal Year 2022-2023	Variance Fiscal Year 2021-2022 to Fiscal Year 2022-2023
Baseline Revenue	\$274.0	\$280.2	\$284.2	\$288.3	\$291.5	\$3.2
Prior Year Adjustments Impact (i.e. Value Adjustment Board's)	(1.8)	(2.0)	(2.0)	(2.1)	(1.9)	0.2
New Construction	5.1	6.0	6.1	5.3	6.1	0.8
Total Budgeted at Discounted Rate of 95% or 96%	\$277.3	\$284.2	\$288.3	\$291.5	\$295.7	\$4.2

FY2019-20 Base includes an additional \$2.9M (\$277.3 + \$2.9 = \$280.2) due to budgeting at a discounted rate of 96% versus 95%. FY2020-21 continued budgeting at a discounted rate of 95%.

Note: Numbers may have rounding variances.



<u>SOUTH FLOR</u>IDA WATER MANAGEMENT DISTRIC^{*}

Budget Calendar Timeline – Next Steps

≻ August

- August 1 Submission of the District's Fiscal Year 2022-2023 Tentative Budget for Governor and Legislative Review
- August 25 Basin Board Meeting to Approve the Final Millage Rate and Fiscal Year 2022-2023 Budget

> September

- September 5 Consideration of Legislative comments on Tentative Budget
- September 8:
 - Governing Board Business Meeting Fiscal Year 2022-2023 Budget Update Presentation
 - 5:15 PM Governing Board Special Meeting First Budget Public Hearing pursuant to Section 200.065, Florida Statutes
 - consider for adoption, the Fiscal Year 2022-2023 Tentative Millage Rates and Budget
 - consider for adoption, the Non Ad Valorem Agricultural Privilege Tax Roll
- September 13 Governor & Legislative Budget Commission comments due 5 business days before final Public Budget Hearing
- September 20 5:15 PM Governing Board Special Meeting Second Budget Public Hearing pursuant to Section 200.065, Florida Statutes
 - consider for adoption, the Fiscal Year 2022-2023 Final Millage Rates and Budget



Resolution

A Resolution of the Governing Board of the South Florida Water Management District to consider the Fiscal Year 2022-2023 proposed tentative budget update and authorize submittal of the Fiscal Year 2022-2023 proposed millage rates at the rolled-back millage rates to the county property appraisers for inclusion in the notice of proposed property taxes.

District-at-large: 0.0948 mills

Okeechobee Basin: 0.1026 mills

Everglades Construction Project: 0.0327 mills

Big Cypress Basin: 0.0978 mills



Questions



Presenter: Candida Heater