Factors Contributing to Exceedances of Interim Phosphorus Levels in the Refuge

Garth Redfield, Nenad Iricanin, Steven Hill and Tim Bechtel

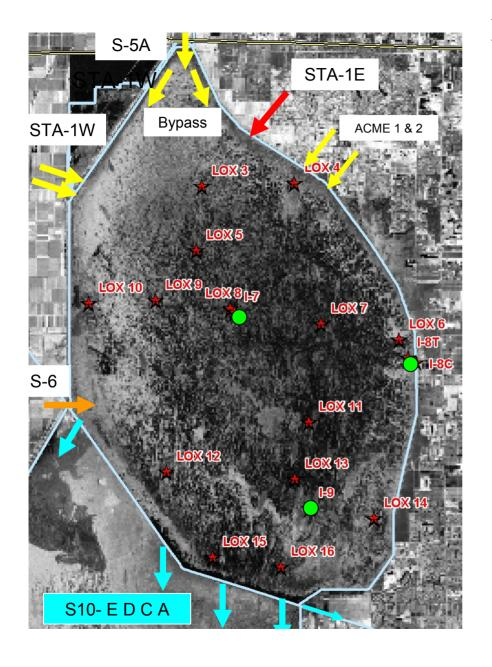
Environmental Monitoring and Assessment Department SFWMD

Everglades TOC Meeting July 24, 2003

Continuing Analysis of Refuge Compliance

- Walker & Kadlec report for DOI is an excellent preliminary analysis; parts of presentation are repeated here with thanks
- Study Objective: Examine issues from June TOC and summarized in W&K report
 - Role of external loading in exceedances of Interim Levels
 - Correlates to TP dynamics and compliance (e.g., stage, loading)
 - Role of error or extraordinary natural phenomena
- Study Assumptions based on the Settlement Agreement
 - Refuge TP loading is capped, not eliminated
 - TP marsh penetration is expected and unregulated
 - Information limited to 14 stations across marsh; quality data set
 - Data are purely observational and correlative

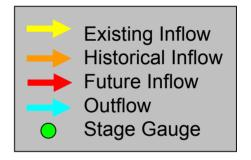
- P response pattern across Refuge
- Conservative substances as tracers
- Signs of enrichment in compliance data
- Marsh penetration by canal water
- Integrative conclusion on exceedances
- Recommendations for Principals

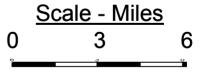


Refuge Monitoring Stations

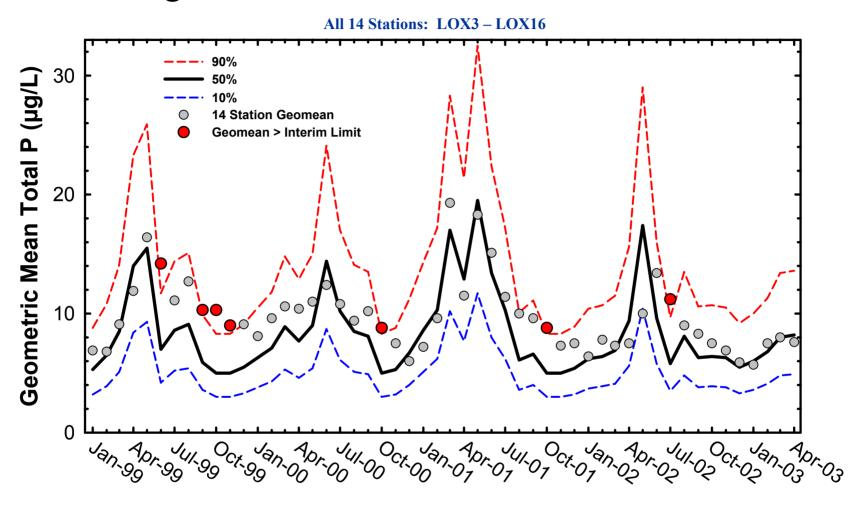
- Divide into two groups Peripheral Stations:
LOX 4, 6, 10, 12, 14, 15, 16

Interior Stations: LOX 3, 5, 7, 8, 9, 11, 13



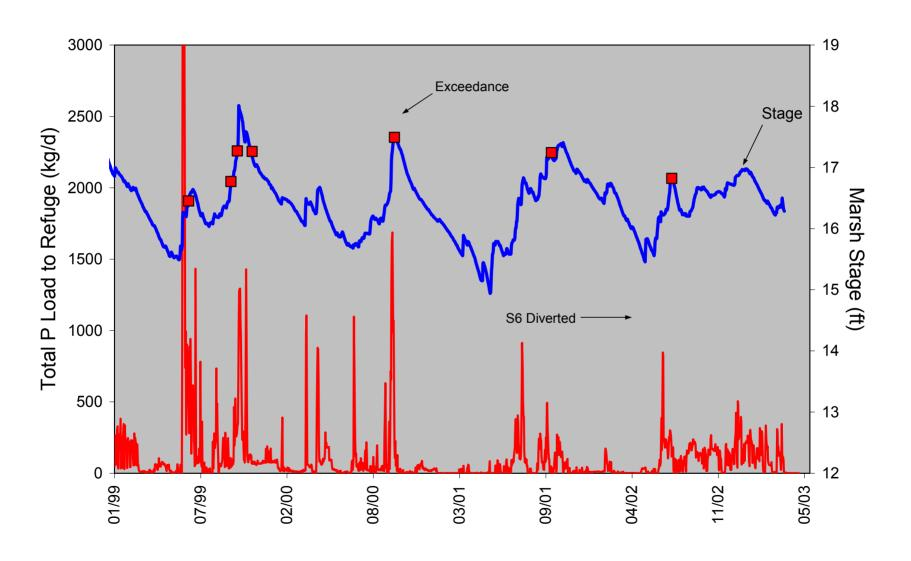


Refuge Geomean TP with Confidence Interval



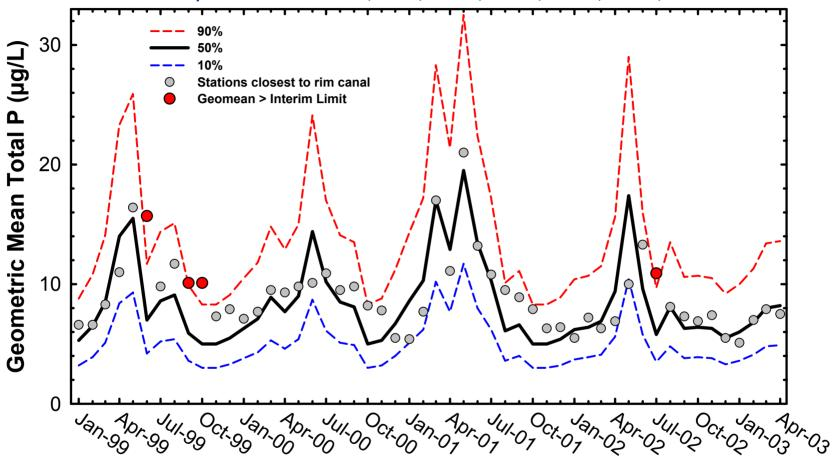
- Geomean exceeds Interim Level 7 times in 52 months
- Exceedances tend to occur in periods of rising stage

Exceedances vs. Stage & Phosphorus Load



Rim Canal Stations Geomean TP and Confidence Interval

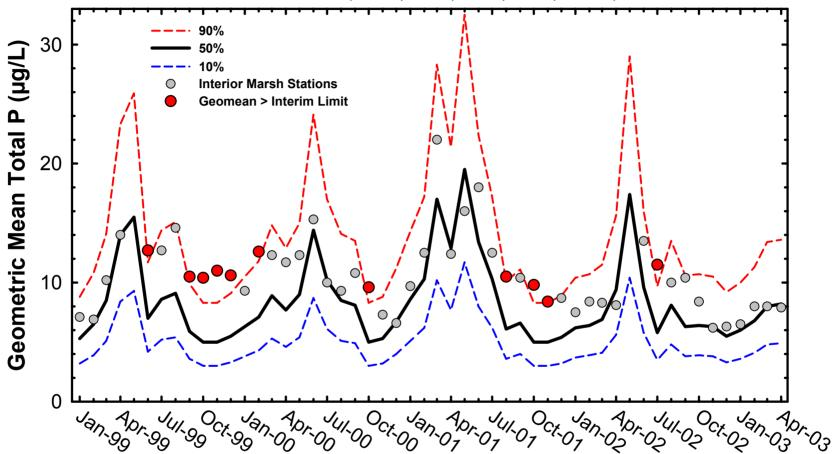




- Geomean exceeds Interim Level 4 times in 52 months
- Exceedances tend to occur in periods of rising stage
- Geomeans are generally lower, closer to median

Interior Stations Geomean TP and Confidence Interval



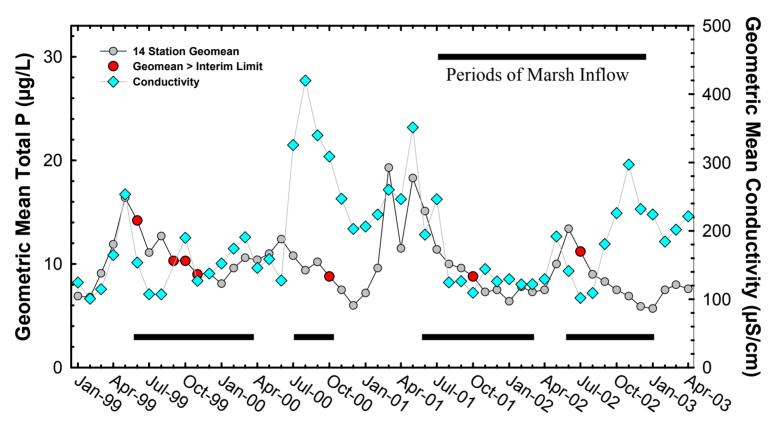


- Geomean exceeds Interim Level 11 times in 52 months
- Exceedances tend to occur in periods of rising stage
- Geomeans are generally higher and above the median

- P response pattern across Refuge
- Conservative substances as tracers
- Signs of enrichment in data
- Marsh penetration by canal water
- Integrative conclusion on exceedances
- Recommendations for Principals

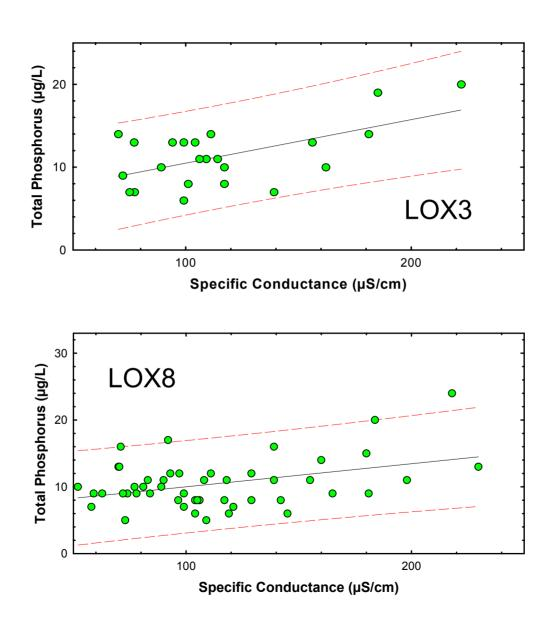
Refuge Geomean TP and Conductivity

All 14 Stations: LOX3 - LOX16

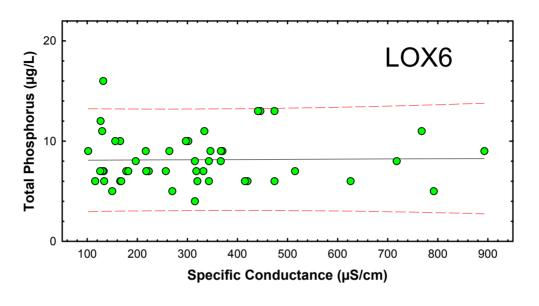


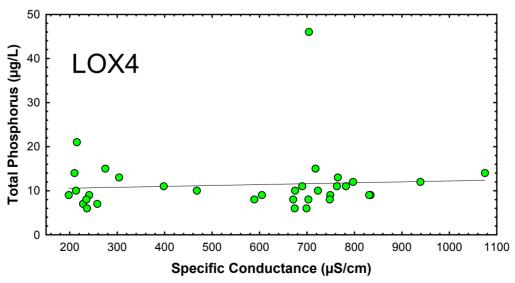
- Geomean conductivities range from 100 to 400
- No consistent correspondence between conductivity or stage-corrected P levels
- Marsh inflows do not correspond with conductivities

• TP increases slightly with conductivity at interior sites



• TP does not increase with conductivity at peripheral sites

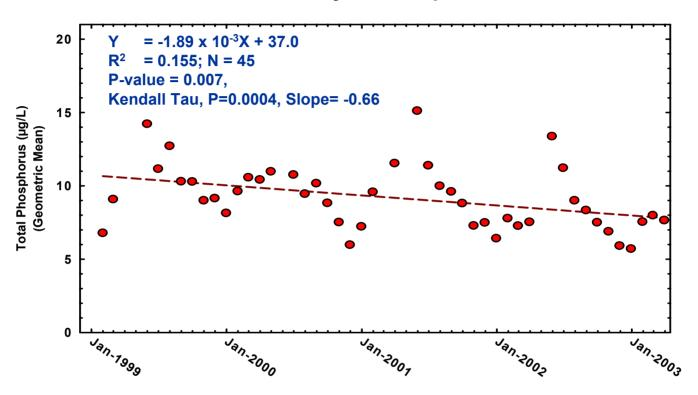




- P response pattern across Refuge
- Conservative substances as tracers
- Signs of enrichment in compliance data
- Marsh penetration by canal water
- Integrative conclusion on exceedances
- Recommendations for Principals

Refuge Compliance Data

February 1999 - April 2003



- Overall declining trend in geomean
- Conservative interpretation appropriate
- No sign of marsh enrichment

Refuge Compliance Data February 1999 - April 2003

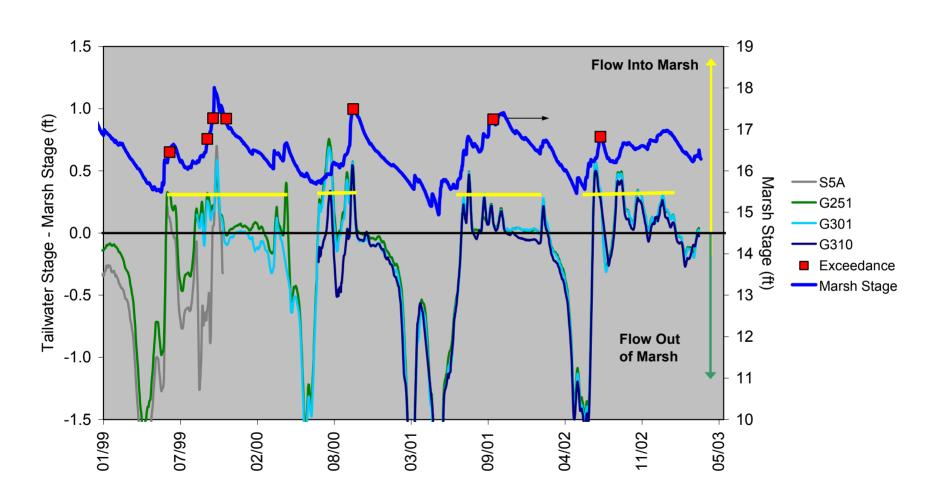
Peripheral Stations
All 7 show declining P trend
Four are significant @ P<0.1

Interior Stations
All 7 show declining P trend
Four are significant @ P<0.1

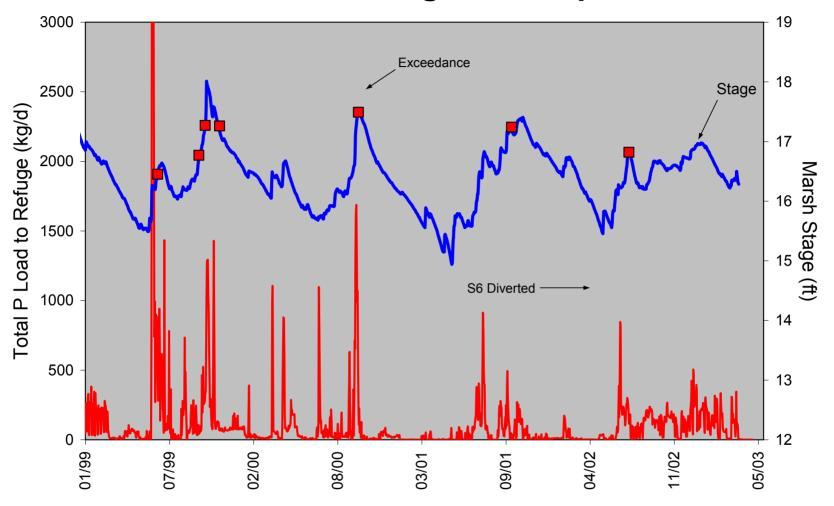
- Conservative interpretation appropriate
- Both peripheral and interior stations behaving similarly
- No sign of marsh enrichment

- P response pattern across Refuge
- Conservative substances as tracers
- Signs of enrichment in compliance data
- Marsh penetration by canal water
- Integrative conclusion on exceedances
- Recommendations for Principals

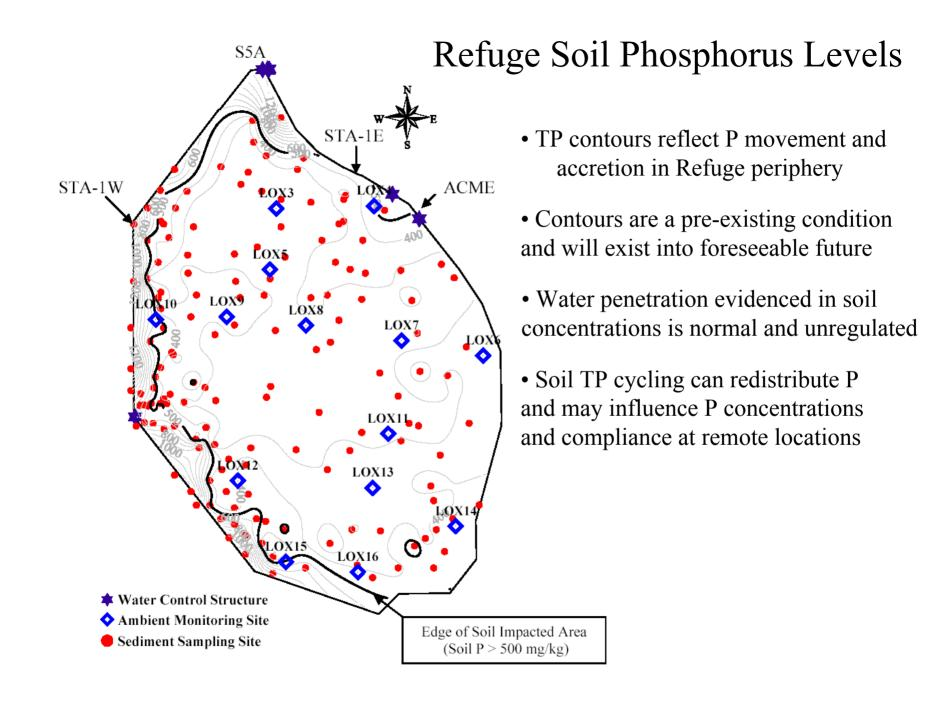
Exceedences vs. Stage Differential – West Side



Exceedances vs. Stage & Phosphorus Load



- Exceedances are associated with loading and rising stage
- Pattern of exceedances is partially inconsistent with loading hypothesis



- P response pattern across Refuge
- Conservative substances as tracers
- Signs of enrichment in compliance data
- Marsh penetration by canal water
- Conclusions on exceedances
- Recommendations for Principals

Summary of Findings

- Exceedances of Refuge Interim Levels are associated with periods of external loading and rising stage.
- Analysis of Refuge data indicates that exceedances are not due solely to external loading:
 - Peripheral stations had lower TP levels and a lower exceedance frequency than interior sites; the opposite is predicted
 - Conductivity patterns were not consistent with external loading for all stations together or at individual stations
 - No signal of enrichment is evident in TP data for the whole marsh, at peripheral and interior groups, or in data from individual stations
 - Pattern of exceedances is not fully consistent with loading effects, more exceedances should occur with extended periods of loading
- Together, these findings and those of W&K suggest that many factors are involved in exceedances of the Interim Level in the Refuge

Conclusions from the State Perspective

- Exceedances of Interim Levels occur during periods of external loading and increasing stage
- Analysis of data from across Refuge stations suggests many factors, such as internal P loading, external P loading, and uncertainty in the compliance equation contribute to Refuge exceedances
- It is not feasible or constructive for TOC to attempt to establish causation using existing information from the Refuge
- A better use of time and resources is to complete and enhance
 P control programs and improve water management for the Refuge.

Draft Consensus Recommendations

- Request Federal government to expedite completion of STA 1E
- Request that District and DEP fund STA enhancements at high priority
- Continue to implement strategies to operate STA 1W within its design range
- Request that USACE review water management guidelines under WSE for Lake Okeechobee
- Request IMC and RECOVER to conduct WQ modeling for the Refuge
- Develop the capability to make water quality predictions and conduct P mass balance modeling to evaluate causative factors in P compliance.